

BIONIQ SQUARE DEEP TRIMLESS

| A35218 | - | | - | - | - | - | - |
|-------------|-----|-------|----------|----------|----------|---------|-----------|
| base number | LED | Color | Finishes | Finishes | Finishes | Ceiling | Reflector |

PROJECT TYPE SPECIFIER QUANTITY DATE

| the base model # product page | 1.To build a product code | in our | configui | rator | select | the | specify | button | on |
|-------------------------------|---------------------------|--------|----------|-------|--------|-----|---------|--------|----|
| | the base model # product | page | | | | | | | |

2. To build a manual product code on this datasheet choose from the options listed below in blue font and add the suffix to the base model #

| GENERAL |
|-------------------------------|
| Series: Bioniq |
| Subseries: Bioniq Square Deep |
| Brand: Prolicht |
| Division: Architectural |
| Mounting Type: Trimless |
| Mounting Location: Ceiling |
| Subcategory: Downlight |
| PHYSICAL |
| Shape: Square |

| Diameter (mm): 95 | |
|--|--|
| Diameter (in): 3 ³ / ₄ | |
| Length (mm): 106 | |
| Length (in): 4 ³ / ₁₆ | |
| Width (mm): 106 | |
| Width (in): 4 ¾ | |
| Depth (mm): 150 | |

Depth (in): 5 1/8

Ceiling Thickness (mm): 10 / 12.5 / 15 / 25 Ceiling Thickness (in): 3/8 or 1/2 or 9/16 or 1

Min. Recessing Depth (mm): 170 Min. Recessing Depth (in): $6^{11}/_{16}$

Light Distribution: Downlight

Weight (kg): 0.705

Weight (lbs): 1.55 Fixture Finish: SSR / BKV / CWI / CRY / HAB / UFT / ITA / RUA / FTG / MYG / LOD / PUS / FRO / FUP / KIA / POP / BLS / SPG / MEY / GOH / GUM / CHC , COM / ABZ / JAG / OBR / MOS / ROR

Fixture Material: Aluminum Die Cast

Cut-out Measurements: 120mm / 4 3/4" x 120mm / 4 3/4"

Upon Request: Unique Ceiling Thickness

ELECTRICAL

Lamp Type: LED (Zhaga Standard)

Input Wattage (W): 15.5

Total Output Wattage (W): 14.5

Dimming: Tri-Mode (Non-Dimming and Phase Dimming (120Vac only) and 0-10V Dimming)

Driver Included: No

Driver Location: Recessed Housing

Driver Type: Constant Current - Universal

Driver Class: Class 2

Housing: See components

Input Voltage (V): 120 - 277

Constant Current (MA): 500

LED

Number of LEDs: 1

Color Temperature (°K): 2700 / 3000 / 3500 / 4000

Max. Delivered Lumen (lm): 940 / 980 / 1029 / 1050 Nominal Lumen (lm): 1386 / 1438 / 1511 / 1542

CRI: >90 CRI

Efficiency (%): 87.9 / 88.4 / 87.9

Lamp Life (hrs): 50000

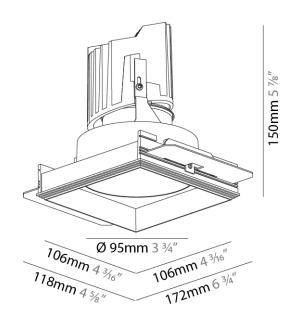
Upon Request: RGB-W Tunable White Special Color Temperature Special LED

OPTICAL

Reflector°: 20 / 40 / 60

Upon Request: Special Beam Angles









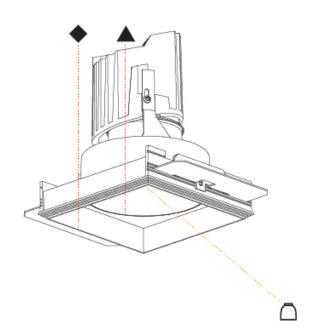
Page 1/6



BIONIQ SQUARE DEEP TRIMLESS

A35218-

| PROJECT |
|-----------|
| TYPE |
| SPECIFIER |
| QUANTITY |
| DATE |







BIONIQ SQUARE DEEP COMFORT TRIMLESS

| A35221 | - | | - | _ | - | - | - |
|-------------|----------------|-------|-----------------------|------------------------|----------------------|----------------------|-----------|
| base number | LED Dimming | Color | Finishes (Diamond) | Finishes (Triangle) | Finishes (Circle) | Ceiling Thickness | Reflector |

PROJECT TYPE SPECIFIER QUANTITY DATE

| 1.To build a product code i | in our configurator | select the specify | button or |
|-----------------------------|---------------------|--------------------|-----------|
| the base model # product p | page | | |

2. To build a manual product code on this datasheet choose from the options listed below in blue font and add the suffix to the base model #

| Series: Bioniq | |
|---------------------------------------|--|
| Subseries: Bioniq Square Deep Comfort | |
| Brand: Prolicht | |
| Division: Architectural | |
| Mounting Type: Trimless | |
| Mounting Location: Ceiling | |
| Subcategory: Downlight | |

| PHYSICAL |
|---|
| Shape: Square |
| Length (mm): 106 |
| Length (in): 4 ³ / ₁₆ |
| Width (mm): 106 |
| Width (in): 4 ³ / ₁₆ |
| Height (mm): 150 |
| Height (in): 5 $\frac{7}{8}$ |
| Ceiling Thickness (mm): 10 / 12.5 / 15 / 25 |
| Ceiling Thickness (in): 3/8 or 1/2 or 9/16 or 1 |
| Min. Recessing Depth (mm): 170 |
| Min. Recessing Depth (in): 6 11/16 |
| Light Distribution: Downlight |
| Weight (kg): 0.717 |
| Weight (lbs): 1.58 |

Fixture Finish: SSR / BKV / CWI / CRY / HAB / UFT / ITA / RUA / FTG / MYG / LOD / PUS / FRO / FUP / KIA / POP / BLS / SPG / MEY / GOH / GUM / CHC / COM / ABZ / JAG / OBR / MOS / ROR

Fixture Material: Aluminum Die Cast Cut-out Measurements: 120mm / 4 3/4" x 120mm / 4 3/4"

Upon Request: Unique Ceiling Thickness

ELECTRICAL Lamp Type: LED (Zhaga Standard)

Input Wattage (W): 15.5

Total Output Wattage (W): 14.5

Dimming: Tri-Mode (Non-Dimming and Phase Dimming (120Vac only) and 0-10V Dimming)

Driver Included: No

Driver Location: Recessed Housing

Driver Type: Constant Current - Universal

Driver Class: Class 2

Housing: See components

Input Voltage (V): 120 - 277

Constant Current (MA): 500

LED

Number of LEDs: 1

Color Temperature (°K): 2700 / 3000 / 3500 / 4000

Max. Delivered Lumen (lm): 940 / 980 / 1029 / 1050

Nominal Lumen (lm): 1386 / 1438 / 1511 / 1542

CRI: >90 CRI

Efficiency (%): 87.9 / 88.4 / 87.9

Lamp Life (hrs): 50000

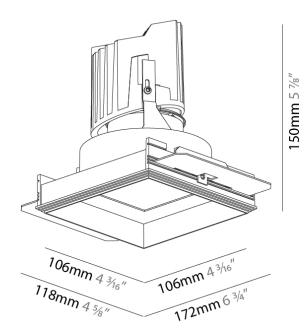
Upon Request: RGB-W Tunable White Special Color Temperature Special LED

OPTICAL

Reflector°: 20 / 40 / 60

Upon Request: Special Beam Angles

















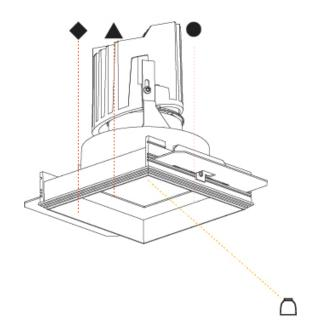
Page 3/6



BIONIQ SQUARE DEEP COMFORT TRIMLESS

A35221-

| PROJECT | | |
|-----------|--|--|
| TYPE | | |
| SPECIFIER | | |
| QUANTITY | | |
| DATE | | |







BIONIQ

COLOR FINISH CHART

| PROJECT | | | |
|-----------|--|---|--|
| TYPE | | | |
| SPECIFIER | | | |
| QUANTITY | | | |
| DATE | | - | |

Fixture Finish



Digital: Not all screens are calibrated the same, and therefore, colors will appear differently between screens. **Physical:** When texture is involved, there will be variations in color, character and tone within a product series and between product families.

Gun Metal: No Gun Metal finish is alike. It combines a mixture of transparent and black color particles which ensures a highly individual effect and no luminaire being identical. **Champagne Cream, Copper Mine, Ancient Bronze + Jazz Gold:** These finishes have slight fading from specific powder coating production. Each luminaire will slightly vary.





BIONIQ

| PROJECT |
|-----------|
| ТҮРЕ |
| SPECIFIER |
| QUANTITY |
| DATE |
| |

LEGEND

| = | loor-mounted | | | | |
|------------------|--|-------------|--|-----------------|--|
| | CALL THE CALL | ¥ | pivotable | ⊛ | special LED (upon request) RGB, RGBW, tunable, gold+, meat+, art+, fashion+ |
| × 1 | vall and ceiling: recessed and surface mounted | S | rotating | 0 | warm dim / natural dimming LED |
| ↑ ce | eiling-mounted and wall-mounted | Œ | illuminate tilted | 0 | rechargeable battery powered |
| → w | vall-mounted | I | color of suspension cable | THEO | fixture with natural vivid LED (upon request) |
| or | omni-directional light distribution | ←··· | length of suspension cable | CRI | color rendering index |
| di | lirect light distribution | D | reflector degree selection | (K) | color temperature |
| di | lirect/indirect light distribution | s s | super spot | (<u>A</u> | lumen (luminous flux) |
| in | ndirect light distribution | * | lens | ₹ | efficacy (lumens per watt) |
| as | symmetric light distribution | 8 | lens pack | UGR | Unified Glare Rating (UGR) range from 5-40 |
| au | ura light distribution | 0 | shine ring | € | marine grade (AISI 316 stainless steel) |
| ₯ ro | ound wall or ceiling cut-out | \odot | integrated shine ring with diffuser | 3 | walk on |
| Sc | quare wall or ceiling cut-out | | free individual colors 01-29 | ② | drive on |
| ද ි දු th | he supplied jig specifies the cutout dimensions | C | individual colors: 00 (free of charge), 01-25 (extra charge) | DSC | Dark Sky Compliance |
| d•₊+ m | ninimum distance (meters) lamp - object | ♦ | luminaire part to be colored (F1) | Ġ | Americans with Disabilities Act (less than 4" off the wall located between 27"-84" from floor) |
| <u></u> re | ecessed depth | lack | luminaire part to be colored (F2) | | lamp protected against explosion |
| ‡ ce | eiling thickness in mm | • | luminaire part to be colored (F3) | | blown glass using traditional methods by master glass blower |
| 1 ce | eiling thickness selection | | luminaire part to be colored (F4) | | acoustic material |
| == (st | limmable DP (phase), DV (0-10V), DD (dali), DS step-dim) | | luminaire part to be colored (F5) | | protection class I, protection insulation |
| in cc | ncluded or excluded LED driver/transformer/ ontrol gear | • | color of 3-circuit adaptor | | protection class II, protection insulation |
| රි se | eparately switchable | \odot | indirect diffuser | | ETL Certified to UL and CSA Standards |
| •் y se | ensor | 0 | direct diffuser | շ (Մ) տ | UL Certified to UL and CSA Standards |
| [re | emote control | 0 | ball-proof (upon request) | (II) | CSA Certified to UL and CSA Standards |
|) av | vailable upon request | 9 | accessory | (\mathbf{Z}) | Certified for North American Standards |

IP RATING

| IP20 | protected against ingress of solid bodies greater than 12.5mm (finger) | | | | |
|------|---|--|--|--|--|
| IP33 | protected against ingress of solid bodies greater than 2.5mm protected against sprays of water up to 60 degrees from the vertical (rain) | | | | |
| IP40 | protected against ingress of solid bodies greater than 1mm (wire) no protection against the ingress of moisture | | | | |
| IP43 | protected against ingress of solid bodies greater than 1mm (wire) protected against sprays of water up to 60 degrees from the vertical (rain) | | | | |
| IP44 | protected against ingress of solid bodies greater than 1mm (wire) protected against water splashed from all directions | | | | |
| IP54 | protected against limited ingress of dust (wet rooms/covered outdoor areas) protected against water splashed from all directions | | | | |
| IP65 | protected against ingress of dust protected against jets of water | | | | |
| IP66 | protected against ingress of dust protected against powerful jets of water or heavy seas | | | | |
| IP67 | protected against ingress of dust protected against immersion of water between 15cm - 1m for 30 minutes | | | | |
| IP68 | protected against ingress of dust protected against immersion of water under pressure for long periods | | | | |

IK RATING

above the surface)

| IK02 | above the surface) | | | | |
|------|---|--|--|--|--|
| IK03 | protected against 0.35 joules impact (equivalent to 0.25kg mass dropped from 140mm above the surface) | | | | |
| IK04 | protected against 0.5 joules impact (equivalent to 0.25kg mass dropped from 200mm above the surface) | | | | |
| IK05 | protected against 0.7 joules impact (equivalent to 0.25kg mass dropped from 280mm above the surface) | | | | |
| IKO6 | protected against 1 joules impact (equivalent to 0.25kg mass dropped from 400mm above the surface) | | | | |
| 1K07 | protected against 2 joules impact (equivalent to 0.5kg mass dropped from 400mm above the surface) | | | | |
| IKOB | protected against 5 joules impact (equivalent to 1.7kg mass dropped from 300mm above the surface) | | | | |
| IK09 | protected against 10 joules impact (equivalent to 5.0kg mass dropped from 200mm above the surface) | | | | |

protected against 20 joules impact (equivalent to 5.0kg mass dropped from 400mm above the surface)

protected against 0.14 joules impact (equivalent to 0.25kg mass dropped from 56mm

protected against 0.2 joules impact (equivalent to 0.25kg mass dropped from 80mm